

#### **Public Works Department**

Alfredo Quintero Jr., EI, CFM, CGC, CCC
Public Works Director
ISA Certified Arborist

#### **MEMORANDUM**

Date: May 7, 2018

To: Rafael Casals, Town Manager

From: Alfredo Quintero, Public Works Director

Reference: Award of ITB No. 18-01: Saga Bay 1.2 Sub-Basin Water Quality Improvement

Project

Please be advised on March 28, 2018 at 10:00 AM the public forum for the bid opening of Invitation to Bid (ITB) No. 18-01 Saga Bay 1.2 Sub-Basin Water Quality Improvement Project was held at Town Hall and nine (9) potential bidders were in attendance. At the bid opening on April 24, 2018 at 3:00 PM four (4) bid packages were opened and read publicly. Please see *Attachment "I"* for bid opening results. The bid tabulation packages ranked from lowest to highest as follows:

Amount
.31
.60
.00
.55
,

In order to properly evaluate the lowest responsive and responsible Bidder, the Town of Cutler Bay Public Works Department performed a thorough reference check of **Metro Express, Inc.** 

#### Metro Express, Inc.:

A comprehensive Bid Submittal Review was recently completed on March 7, 2018 on a similar project by the Town's Public Works Department which verified **Metro Express, Inc.** as the lowest and responsive bidder. Based on the bid package review and reference checks performed by the Public Works Department, the lowest bidder has been in business for twenty-three (23) years. A complete review was performed on **Metro Express Inc.**, which included the following:

- Contacting all of the provided references, as per ITB No. 18-01 (Attachment II")
- Town staff, contractor, and subcontractor facilities inspection, as per ITB No. 18-01 (Attachment "III")
- Confirmation of "good standing" with the State of Florida Department of Business and Professional Regulations which, included any registered complaints. (Attachment "IV")
- Financial Statement (Attachment "V")
- Insurance Certificates (Attachment "VI")



10720 Caribbean Boulevard, Suite 105 · Cutler Bay, FL 33189 · 305-234-4262 · www.cutlerbay-fl.gov





#### **DEPARTMENT RECOMMENDATION:**

The Department recommends that **Metro Express, Inc.** is the lowest responsive/responsible bidder (\$494,294.31) and should be awarded ITB No. 18-01 Saga Bay 1.2 Sub-Basin Water Quality Improvement Project, based on their experience, available work force, and project management.

#### **ATTACHMENTS:**

Attachment I - Bid Opening Results

Attachment II – References

Attachment III – Facilities Inspection

Attachment IV - Florida Department of Business and Professional Regulations

Attachment V – Financial Statement

Attachment VI – Insurance Certificates





# TOWN OF CUTLER BAY BID OPENING - ITB#18-01 SAGA BAY 1.2 SUB-BASIN WATER QUALITY IMPROVEMENT PROJECT TUESDAY, APRIL 24, 2018 – 3:00PM

COMPANY NAME	ADDRESS	TOTAL BID AMOUNT
Hartec Group INC.	9700 SW 104 8t.	<sup>\$</sup> 531,825.∞
Marcdan INC.	838 NW 134th Pl, Miani, FL 33182	\$531,440.60
Acosta Tractors INC.	11986 NW 97th Ave, Hickah Gardens, FL 33018	\$581, 254.55
Metro Express INC.	9442 NW 109th St., Medley, FL 33187	\$494,294.31
		-
	· · · · · · · · · · · · · · · · · · ·	



#### **Public Works Department**

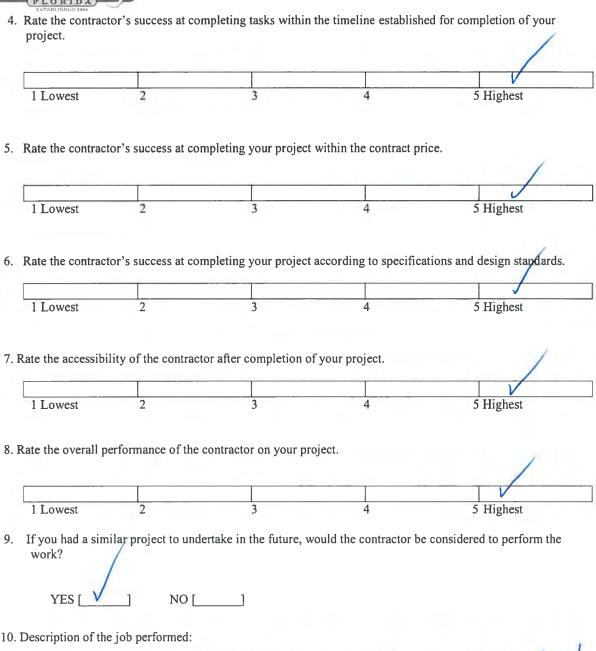
Alfredo Quintero Jr., El, CFM, CGC, CCC Public Works Director ISA Certified Arborist

#### REFERENCE CHECK

Contra	nct – ITB #17-10 – I	Manta Drive R	oadway Improvem	ent Project	
BIDDER/PROPOSER COMPANY NAME: METRO EXPRESS, INC.					
					4
Name o	of Person providing	reference info	rmation:	Ulia H. Alor	ANAN
Teleph	one Number:		-	05) 609-570:	( 11
E-mail	Address		19		algables, com.
Referer	nce Project Description	on/Name:	Uk	wide KDW I	mprovements
Please	answer the followin	g questions re	garding services pr	ovided by the bidder	/proposer listed above.
				olic Works Director	at
aquinte	ero@cutlerbay-fl.go	$\underline{\mathbf{v}}$ or fax at (30	<b>)5) 234-4251</b>		
<u>QUES</u>	ΓΙΟΝS:				
1.			ne contractor to your y complete your pro		ractor devote the time and
		<b></b>			
	1.7				
	1 Lowest	2	3	4	5 Highest
2.	Rate the competent your project.	ce and accessib	ility of the personnel	directing, supervisin	g and performing the work on
	1 Lowest	2	3	4	5 Highest
2	Data the contractor	, a a a a a a a a a a a a a a a a a a a	anina yayu yadatada	ud informed about the	a management of the musikant
3.	particularly when s			na miornica about the	e progression of the project,
	1 Lowest	2	3	4	5 Highest







nprovement, beation



10720 Caribbean Boulevard, Suite 105 \* Cutler Bay, FL 33189 \* 305-234-4262 \* www.cutlerbay-fl.gov



Additional Comments:

Solving problems	, good workmarship, fast
PERSON PROVIDING REFERENCE PLEASE PRINT NAME:	Julia Abrahan
PLEASE PRINT TITLE:	John Abrahan
SIGNATURE:	Date: 35 2018 -



#### **Public Works Department**

Alfredo Quintero Jr., EI, CFM, CGC, CCC Public Works Director ISA Certified Arborist

#### REFERENCE CHECK

	act – ITB #17-10	0 – Manta Drive Road	lway Improven	nent Project	
IDD	ER/PROPOSER	COMPANY NAME:	METRO EXP	PRESS, INC.	
ame	of Person provid	ling reference inform	ation: L	azaro Ga	raboa
elepł	one Number:		3	05)805-	5170 ext 4225
-mail	Address		30	uraboal emis	unisprings-flogou
efere	nce Project Descr	ription/Name:	M	illing Pavin	g stripping & sidewal
lease	answer the follo	wing questions regard	ding services p	rovided by the bidd	er/proposer listed above.
ou m	ay email your re	esponse to: Alfredo Q	uintero, Jr., Pu	blic Works Directo	rat
	Alexander	<u>fl.gov</u> or fax at (305) 2	234-4251		
UES	TIONS:				
1.	Rate the level of	of commitment of the co	ontractor to you	r project. Did the con	ntractor devote the time and
1.	Rate the level of personnel neces	of commitment of the cossary to successfully co	ontractor to you omplete your pro	r project. Did the con	ntractor devote the time and
1.	Rate the level of personnel neces	of commitment of the cossary to successfully co	ontractor to you omplete your pro	r project. Did the con oject?	ntractor devote the time and
1.	personnel neces	of commitment of the cossary to successfully co	ontractor to you omplete your pro	r project. Did the con oject?	ntractor devote the time and
1.	Rate the level of personnel neces	of commitment of the cossary to successfully co	ontractor to you omplete your pro	r project. Did the con oject?	ntractor devote the time and 5 Highest
	1 Lowest	ssary to successfully co	omplete your pro	oject?	5 Highest
1.	1 Lowest Rate the compe	ssary to successfully co	omplete your pro	oject?	
	1 Lowest	ssary to successfully co	omplete your pro	oject?	5 Highest
	1 Lowest Rate the compe	ssary to successfully co	omplete your pro	oject?	5 Highest
	1 Lowest  Rate the compe your project.	2 etence and accessibility	3 of the personne	oject?  4 el directing, supervisi	5 Highest  ng and performing the work on
	1 Lowest Rate the compe	ssary to successfully co	omplete your pro	oject?	5 Highest
2.	1 Lowest  Rate the compe your project.	2 etence and accessibility	omplete your pro	el directing, supervisi	5 Highest  ng and performing the work on  5 Highest
2.	1 Lowest  Rate the compeyour project.  1 Lowest  Rate the contract	2 etence and accessibility	omplete your pro	el directing, supervisi	5 Highest  ng and performing the work on
2.	1 Lowest  Rate the compeyour project.  1 Lowest  Rate the contract	2 etence and accessibility	omplete your pro	el directing, supervisi	5 Highest  ng and performing the work on  5 Highest
2.	1 Lowest  Rate the compeyour project.  1 Lowest  Rate the contract	2 etence and accessibility	omplete your pro	el directing, supervisi	5 Highest  ng and performing the work on  5 Highest



#### Attachment "II" (Page 5 of 9)




4. Rate the contractor's success at completing tasks within the timeline established for completion of your project.

1 Lowest	2	3	4	5 Highest	


5. Rate the contractor's success at completing your project within the contract price.

1 Lowest	2	3	4	5 Highest


6. Rate the contractor's success at completing your project according to specifications and design standards.



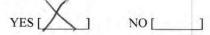
7. Rate the accessibility of the contractor after completion of your project.




8. Rate the overall performance of the contractor on your project.



9. If you had a similar project to undertake in the future, would the contractor be considered to perform the work?



10. Description of the job performed:







ERSON PROVIDING REFERENCE LEASE PRINT NAME:	Lazaro Garaboa Project Manager
	Lazaro Garaboa



#### **Public Works Department**

Alfredo Quintero Jr., El, CFM, CGC, CCC Public Works Director ISA Certified Arborist

#### REFERENCE CHECK

Contract – ITB #17-10 – Manta Drive Roadway Improvement Project	
BIDDER/PROPOSER COMPANY NAME: METRO EXPRESS, INC.	


Name of Person providing reference information:	LUB MEUDOZA
Telephone Number:	305 494 0220
E-mail Address	LINEWEDGAD MANN GARDENS-FR.GOV
Reference Project Description/Name:	SIDUWALK REPLACEMENT FINISTALLATION

Please answer the following questions regarding services provided by the bidder/proposer listed above.


You may email your response to: Alfredo Quintero, Jr., Public Works Director at aquintero@cutlerbay-fl.gov or fax at (305) 234-4251

#### **QUESTIONS:**

 Rate the level of commitment of the contractor to your project. Did the contractor devote the time and personnel necessary to successfully complete your project?



Rate the competence and accessibility of the personnel directing, supervising and performing the work on your project.



3. Rate the contractor's success at keeping you updated and informed about the progression of the project, particularly when special needs or problems arise.

				1
1 Lowest	2	3	4	5 Highest







#### Attachment "II" (Page 8 of 9)



 Rate the contractor's success at completing tasks within the timeline established for completion of your project.




5. Rate the contractor's success at completing your project within the contract price.




6. Rate the contractor's success at completing your project according to specifications and design standards.



7. Rate the accessibility of the contractor after completion of your project.



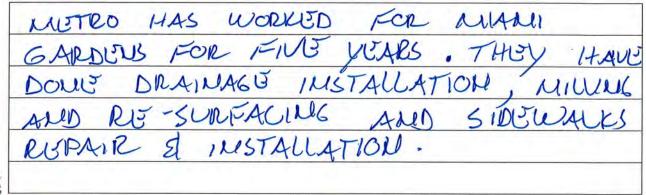
8. Rate the overall performance of the contractor on your project.



9. If you had a similar project to undertake in the future, would the contractor be considered to perform the work?



10. Description of the job performed:





10720 Caribbean Boulevard, Suite 105 · Cutler Bay, FL 33189 · 305-234-4262 · www.cutlerbay-fl.gov



Attachment "C" (Page 12 of 36)

Attachment "II" (Page 9 of 9)



Additional Comments:	
PERSON PROVIDING REFERENCE PLEASE PRINT NAME:	LUIS MENDOZA
PLEASE PRINT TITLE:	ENGINETERING PROTEST COORDINATOR
SIGNATURE:	Date: 3/7/18




## **Facility Inspection**

Metro Express, Inc. 9442 NW 109 Street Medley, FL 33178















11:50:11 AM 2/28/2018

#### Licensee Details

Licensee Information

Name: TRASOBARES, DELIO ALBERT (Primary N ame)

METRO EXPRESS INC (DBA N ame)

Main Address: 9442 N.W 109 ST

MEDLEY Florida 33178

County: DADE

License Mailing:

LicenseLocation: 9442 N.W. 109 ST

MEDLEY FL 33178

County: DADE

License Information

License Type: Certified General Contractor

Rank: Cert General
License Number: CGC050965
Status: Current,Active
Licensure Date: 07/28/1990
Expires: 08/31/2018

Special Qualifications Qualification Effective

Construction Business 02/20/2004

**Alternate Names** 

View Related Licen se Informatio n

View Licen se Complaint

2601 Blair Stone Road, Tallahassee F L 32399 :: Email: Customer Contact Center :: Customer Contact Center: 850.487.1395

The State of Florida is an AA/EEO employer. Copyright 2007-2010 State o f Florida. Privacy Statement

Under Florida law, email addresses are public records. If you do not want your email address released in response to a public-records request, do not send electronic mail to this entity. Instead, contact the office by phone or by traditional mail. If you have any questions, please contact 850.487.1395. \*Pursuant to Section 455.275(1), Florida Statutes, effective October 1, 2012, licensees licensed under Chapter 455, F.S. must provide the Department with an email address if they have one. The emails provided may be used for official communication with the licensee. However email addresses are public record. If you do not wish to supply a personal address, please provide the Department with an email address which can be made available to the public.

Licensing Portal - View Public Complaints

Attachment "IV" (Page 2 of 2)

11:53:2

#### Complaint Details

Below is a listing of public complaints regarding the person or entity selected. This may not reflect all public complaints filed with the Department; for example, all c against Community Association Managers (CAMs) are available to the public, regardless of whether any appear below, and may be requested directly from the Depa The Department is also precluded from disclosing any complaints which are confidential pursuant to Florida Statutes.

If you would like a full list of public complaints against an individual or entity or to make a public records request for complaints listed please visit our Public Record.

You can search for public records pertaining to unlicensed activity complaints through an additional database by visiting our <u>Search Unlicensed Activity Complain</u>
For more information about CAM complaints, please visit the <u>CAMs page</u>.

#### Name:

The Status and Discipline Description below is only the status of a complaint. To see the status of this license select the "Back" button to return to the Licensee Deta

Number	Class	Incident Date	Status	Disposition	Disposition Date	Discip line Date - Descr iptio n	
--------	-------	------------------	--------	-------------	---------------------	-------------------------------------	--

2601 Blair Stone Road, Tallahassee F L 32399 :: Email: Customer Contact Center :: Customer Contact Center: 850.487.1395

The State of Florida is an AA/EEO employer. Copyright 2007-2010 State o f Florida. Privacy Statement

Under Florida law, email addresses are public records. If you do not want your email address released in response to a public-records request, do not send electronic mail to this entity. Instead, contact the office by phone or by traditional mail. If you have any questions, please contact 850.487.1395. \*Pursuant to Section 455.275(1), Florida Statutes, effective October 1, 2012, licensees licensed under Chapter 455, F.S. must provide the Department with an email address if they have one. The emails provided may be used for official communication with the licensee. However email addresses are public record. If you do not wish to supply a personal address, please provide the Department with an email address which can be made available to the public.

Attachment "C" (Page 19 of 36)

Attachment "V" (Page 1 of 17)

# FINANCIAL STATEMENTS AND INDEPENDENT ACCOUNTANTS' REVIEW REPORT

METRO EXPRESS, INC.

June 30, 2017

### CONTENTS

	<u>Page No.</u>
INDEPENDENT ACCOUNTANTS' REVIEW REPORT	1
FINANCIAL STATEMENTS	
Balance Sheet	3
Statement of Income and Retained Earnings	4
Statement of Cash Flows	5
Notes to Financial Statements	6
SUPPLEMENTARY INFORMATION	
Schedule I – Analysis of Construction Contracts	12
Schedule II – Analysis of Completed Contracts	13
Schedule III – Analysis of Contracts in Progress	14
Schedule IV – Statement of General and Administrative Expenses	15



#### INDEPENDENT ACCOUNTANTS' REVIEW REPORT

To the Stockholder of Metro Express, Inc.

We have reviewed the accompanying financial statements of Metro Express, Inc. which comprise the balance sheet as of June 30, 2017, and the related statements of income and retained earnings, and cash flows for the six months then ended, and the related notes to the financial statements. A review includes primarily applying analytical procedures to management's financial data and making inquiries of company management. A review is substantially less in scope than an audit, the objective of which is the expression of an opinion regarding the financial statements as a whole. Accordingly, we do not express such an opinion.

#### Management's Responsibility for the Financial Statements

Management is responsible for the preparation and fair presentation of these financial statements in accordance with accounting principles generally accepted in the United States of America; this includes the design, implementation, and maintenance of internal control relevant to the preparation and fair presentation of financial statements that are free from material misstatement whether due to fraud or error.

#### Accountants' Responsibility

Our responsibility is to conduct the review engagement in accordance with Statements on Standards for Accounting and Review Services promulgated by the Accounting and Review Services Committee of the American Institute of Certified Public Accountants. Those standards require us to perform procedures to obtain limited assurance as a basis for reporting whether we are aware of any material modifications that should be made to the financial statements for them to be in accordance with accounting principles generally accepted in the United States of America. We believe that the results of our procedures provide a reasonable basis for our report.

#### Accountants' Conclusion

Based on our review, we are not aware of any material modifications that should be made to the accompanying financial statements in order for them to be in accordance with accounting principles generally accepted in the United States of America.

#### Other Matter

The supplementary information contained in the accompanying Schedules I, II, III and IV is presented for purposes of additional analysis and is not a required part of the basic financial statements. Such information is the responsibility of management and was derived from, and relates directly to, the underlying accounting and other records used to prepare the financial statements. The supplementary information has been subjected to the review procedures applied in our review of the basic financial statements. We are not aware of any material modifications that should be made to the supplementary information. We have not audited the supplementary information and, do not express an opinion on such information.

Miami, Florida July 25, 2017

> 8500 West Flagler Street • Suite B-208 • Miami, Florida 33144 Tel: (305) 225-8646 • Fax: (305) 226-2446

#### **Balance Sheet**

June 30, 2017 (See independent accountants' review report)

#### **ASSETS**

CURRENT ASSETS	
Cash Contracts receivable Cost and estimated earnings in excess of billings	\$ 4,295,974 3,955,676
on uncompleted contracts  Due from affiliate  Refundable deposit	1,075,025 577,869 18,363
Total current assets	9,922,907
PROPERTY AND EQUIPMENT - NET	1,908,157
Total assets	\$ 11,831,064
LIABILITIES AND STOCKHOLDER'S EQUITY	
CURRENT LIABILITIES  Accounts payable and accrued expenses Billings in excess of cost and estimated earnings on uncompleted contracts Installment loans payable, current	\$ 3,504,242 3,493,420 285,716
Total current liabilities	7,283,378
INSTALLMENT LOANS PAYABLE	519,133
Total liabilities	7,802,511
STOCKHOLDER'S EQUITY Common stock – \$1 par value, 500 shares	
authorized, issued and outstanding Paid-in capital Retained earnings	500 1,383,337 <u>2,644,716</u>
Total stockholder's equity	4,028,553
Total liabilities and stockholder's equity	<u>\$11,831,064</u>

#### Statement of Income and Retained Earnings

For the six months ended June 30, 2017 (See independent accountants' review report)

Contracts revenues earned	\$ 11,694,024
Cost of revenues earned	8,887,065
Contracts gross profit	2,806,959
General and administrative expenses	1,026,524
Income from operations	1,780,435
Other income (expense)	
Other income	55,334
Interest expense	(5,180)
	50,154
Net income	1,830,589
Retained earnings, January 1, 2017	1,059,242
Distributions	(245,115)
Retained earnings, June 30, 2017	<u>\$ 2,644,716</u>

#### **Statement of Cash Flows**

For the six months ended June 30, 2017 (See independent accountants' review report)

Cash flows from operating activities	
Net income	\$ 1,830,589
Adjustments to reconcile net income to net cash	
provided by operating activities:	
Depreciation	260,372
Changes in assets and liabilities	
(Increase) decrease:	
Contracts receivable	544,621
Cost and estimated earnings in excess of billings	
on uncompleted contracts	(924,575)
Due from affiliate	(41,163)
Increase (decrease):	
Accounts payable and accrued expenses	449,845
Billings in excess of cost and estimated earnings	
on uncompleted contracts	(1,149,241)
Net cash provided by operating activities	970,448
Cash flows from investment activities	
Acquisition of equipment	(579,691)
Disposition of fixed assets	107,694
Net cash used in investing activities	(471,997)
Cash flows from financing activities	
Net borrowing of installment loans	53,065
Distributions	(245,115)
Net cash used in financing activities	(192,050)
INCREASE IN CASH	306,401
Cash at January 1, 2017	3,989,573
Cash at June 30, 2017	<u>\$ 4,295,974</u>
Supplementary cash flows disclosure:	
Cash paid for interest	<u>\$ 5,180</u>

# Metro Express, Inc. Notes to Financial Statements

June 30, 2017 (See independent accountants' review report)

#### NOTE A - ORGANIZATION AND NATURE OF OPERATIONS

Metro Express, Inc. (the Company) is a Florida corporation incorporated in 1996. The Company is engaged in general contracting work.

The length of the contracts varies but is typically between one and two years. In accordance with normal practice in the construction industry, the Company includes asset and liability accounts relating to construction contracts in current assets and liabilities even when such amounts are realizable or payable over a period in excess of one year.

#### NOTE B - SUMMARY OF SIGNIFICANT ACCOUNTING POLICIES

This summary of significant accounting policies of the Company is presented to assist in understanding its financial statements. These financial statements are representations of the Company's management who is responsible for their integrity and objectivity. These accounting policies conform to generally accepted accounting principles and have been consistently applied in the preparation of the financial statements.

#### 1. Revenue Recognition

The Company recognizes revenues on contracts using the percentage-of-completion method. Under this method, the percentage of contract revenue to be recognized currently is computed as that percentage of estimated total revenue that incurred costs to date bear to total estimated costs, after giving effect to the most recent estimates of cost to complete. It is reasonably possible that changes in cost and revenue estimates may occur in the near term. Revisions in cost and revenue are reflected in the period in which the facts which require the revision become known. When the revised cost estimates indicate a loss on an individual contract, the total estimated loss is provided for currently in its entirety without regard to the percentage of completion.

Contract costs include direct material and labor costs and those indirect costs related to contract performance, such as indirect labor, supplies, equipment rental, repairs and subcontractor costs. Selling, general and administrative expenses are charged to operations as incurred.

The asset, "costs and estimated earnings in excess of billings on uncompleted contracts," represents revenues recognized in excess of amounts billed. The liability "billings in excess of costs and estimated earnings on uncompleted contracts," represents billings in excess of revenues recognized.

#### Notes to Financial Statements - Continued

June 30, 2017 (See independent accountants' review report)

#### NOTE B - Continued

#### 2. Concentration of Credit Risk

Financial instruments which potentially subject the Company to concentration of credit risk consist principally of bank deposits. At June 30, 2017, the Company had bank deposits in excess of FDIC coverage. Contracts receivable are primarily from local municipal governments. The Company performs ongoing evaluations of its accounts receivable and monitors its exposure for credit losses.

#### 3. Property, Equipment and Depreciation

Property and equipment are stated at cost. Depreciation is provided on the straight-line basis over the estimated service lives of the assets, ranging from five to thirty-nine years.

#### 4. Use of Estimates

The preparation of financial statements in conformity with generally accepted accounting principles requires management to make estimates and assumptions that affect certain reported amounts and disclosures. Accordingly, actual results could differ from those estimates.

#### NOTE C - INCOME TAXES

The Company uses the percentage of completion method of reporting income from long-term construction contracts for financial statement purposes and for income tax purposes.

The Company has elected to be treated as a Subchapter S-Corporation. As an S-Corporation, the Company passes through items of income and expense to the stockholder each year, and thus pays no federal corporate income tax itself. However, the Company generally distributes funds to the shareholder through bonuses and/or capital distributions to pay income taxes attributable to corporate earnings.

At June 30, 2017, current federal income tax liabilities passed through to the shareholder using an estimated effective rate of 39% are summarized as follows:

Estimated taxable income pass-through to stockholder Estimated effective tax rate	\$ 1,830,589 <u>39</u> %
Estimated stockholder's current tax liability	713,930
Less: estimated tax deposits and credits	58,394
Net stockholder's current federal tax due	\$ 655,536

#### **Notes to Financial Statements - Continued**

June 30, 2017 (See independent accountants' review report)

#### **NOTE C - Continued**

Although not accrued in the accompanying financial statements, deferred federal income taxes passed through to the stockholder at June 30, 2017 are summarized as follows:

	Current	Long-Term	<u>Total</u>
Differences in depreciation methods Differences in revenue recognition related to the completed contract	\$ 5,903	\$ 23,610	\$ 29,513
method for long-term contracts	<u>145,104</u>	<u>580,415</u>	725,519
Net deferred federal tax liability pass-through	<u>\$ 151,007</u>	<u>\$ 604,025</u>	<u>\$ 755,032</u>

#### NOTE D - CONTRACTS RECEIVABLE

At June 30, 2017, contracts receivable billed consisted of the following:

Billed Completed contracts Contracts in progress		\$ 802,270
Due	\$ 2,561,110	
Retainage	<u>734,144</u>	
		 <u>3,295,254</u>
		4,097,524
Less: Allowance for bad debt		 <u>141,848</u>
		\$ 3,955,676
These receivables are aged as follows:		 -
0 - 30 days		\$ 2,750,499
31 - 60 days		37,944
61 -   90 days		47,040
Over 90 days		527,897
Retainage		 734,144
		\$ <u>4,097,524</u>

The Company collected approximately \$1,616,829 of the receivables through July 25, 2017, which includes \$155,943 of receivables older than 90 days.

#### **Notes to Financial Statements - Continued**

June 30, 2017 (See independent accountants' review report)

#### NOTE E - PROPERTY AND EQUIPMENT

At June 30, 2017, property and equipment consisted of the following:

Machinery and equipment	\$	5,411,711
Trucks and trailers		1,739,759
Building		<u> 22,541</u>
		7,174,011
Less accumulated depreciation	-	5,265,854
	\$	1,908,157

During the six months ended June 30, 2017, depreciation expense of \$260,372 was charged to operations.

#### NOTE F - COSTS AND ESTIMATED EARNINGS ON UNCOMPLETED CONTRACTS

At June 30, 2017, cost and estimated earnings on uncompleted contracts consisted of the following:

Costs incurred on uncompleted contracts	\$	13,475,551
Estimated earnings		1,383,273
		14,858,824
Less billings to date		17,277,219
	<u>\$</u>	(2,418,395)

Presented in the accompanying balance sheet under the following caption:

Costs and estimated earnings in excess of billings on uncompleted contracts	\$	1,075,025
Billings in excess of costs and estimated		
earnings on uncompleted contracts	<del>Little and the second and the secon</del>	(3,493,420)
	\$	(2,418,395)

#### **NOTE G – LINE OF CREDIT**

The Company has a line of credit with a bank in the amount of \$2,750,000 at 3.75% interest rate. Principal is payable on demand and interest is payable monthly. Renewals are at the lender's discretion. Advances are secured by a general business security agreement on all of the Company's present and future assets and real estate owned by the stockholder. At June 30, 2017, there were no advances under this line of credit.

#### **Notes to Financial Statements - Continued**

June 30, 2017 (See independent accountants' review report)

#### NOTE H - INSTALLMENT LOANS PAYABLE

The Company financed the acquisition of equipment and other assets with installment loans payable in monthly installments totaling approximately \$25,364 at interest rates ranging from 0 to 6.14%.

Principal payments due for the years ending June 30, 2017 are:

\$	285,716
	284,139
	205,808
	29,186
	_
	804,849
	285,716
<u>\$</u>	<u>519,133</u>
	\$  \$

# NOTE I – ASSIGNMENT OF RIGHTS AND PROPERTY UNDER INDEMNITY AGREEMENT

In order to procure a bonding line, the Company has assigned certain rights and property collateral to secure its obligations under the indemnity agreements. These rights consist principally of rights under construction contracts, subcontracts, insurance policies and legal claims. The property assigned consists of all property and equipment, cash and accounts receivable.

#### NOTE J - BACKLOG

The following schedule summarizes changes in backlog on contracts during the year ended June 30, 2017. Backlog represents the amount of revenue the Company expects to realize from uncompleted contracts in progress at period end and from contractual agreements on which work has not yet begun:

Balance at January 1, 2017	\$ 12,244,633
New contracts	<u>11,887,672</u>
	24,132,305
Less: revenues earned during the period	11,694,024
Balance at June 30, 2017	<u>\$ 12,438,281</u>

Attachment "C" (Page 30 of 36)
Attachment "V" (Page 12 of 17)

Metro Express, Inc.

#### Notes to Financial Statements - Continued

June 30, 2017 (See independent accountants' review report)

#### NOTE K - ECONOMIC DEPENDENCY

For the six months ended June 30, 2017, four customers accounted for approximately 64% of total revenues, amounting to approximately \$7,400,000.

#### NOTE L - SUBSEQUENT EVENTS

In preparing the financial statements, the Company has evaluated events and transactions for potential recognition or disclosure through July 25, 2017 the date the financial statements were available to be issued.

Attachment "C" (Page 31 of 36)
Attachment "V" (Page 13 of 17)

#### **SUPPLEMENTARY INFORMATION**

#### SCHEDULE I - ANALYSIS OF CONSTRUCTION CONTRACTS

For the six months ended June 30, 2017 (See independent accountants' review report)

	Revenues Earned	Cost of Revenues	Gross Profit	Gross Profit Prior Period
Completed Contracts	\$ 4,870,566	\$ 2,693,089	\$ 2,177,477	\$ 795,227
Contracts in Progress	6,823,458	6,193,976	629,482	753,791
			-	***************************************
	<u>\$ 11,694,024</u>	\$ 8,887,065	\$ 2,806,959	\$ 1,549,018

\$ 2,177,477

\$ 4,870,566 \$ 2,693,089

\$ 8,036,952 \$ 795,227

\$ 8,832,179

\$ 13,702,745 \$10,730,041 \$ 2,972,704

Metro Express, Inc.

SCHEDULE II - ANALYSIS OF COMPLETED CONTRACTS

For the six months ended June 30, 2017 (See independent accountants' review report)

Ciby of Aventural Dioject         Revenues Earned         Cost of Earned         Gross of Avenues         Revenues Profit         Cost of Earned         Revenues         Profit         Earned         Revenues         Cost of Earned         Revenues         Cost of Earned         Revenues         Profit         Earned         Profit         Earned         Profit         Profit         Earned         Revenues         Profit         Earned         Profit         Profit         Earned         Revenues         Profit         Earned         Profit         Profit <t< th=""><th></th><th></th><th>Contract Totals</th><th></th><th>Befc</th><th>Before January 1, 2017</th><th>17</th><th>For the six</th><th>For the six months ended June 30, 2017</th><th>ne 30, 2017</th></t<>			Contract Totals		Befc	Before January 1, 2017	17	For the six	For the six months ended June 30, 2017	ne 30, 2017
2016         6 G70,312         5 G44,915         5 G77,346         5 G19,612         5 G7,734         6 G2,966         7 G854         7 G	Construction Project	Revenues	Cost of Revenues	Gross Profit	Revenues	Cost of Revenues	Gross Profit	Revenues Earned	Cost of Revenues	Gross Profit
2016         1,298,967         1,133,395         165,572         1,217,972         1,096,175         121,797         80,995         37,220           139,136         76,854         62,282         -         -         -         -         139,136         76,854         76,854           3,827,179         3,263,457         563,722         3,229,950         2,906,955         322,995         597,229         356,502         356,502           1,866,659         1,499,625         367,034         1,289,173         1,224,715         64,458         577,486         274,910         366,502           441,892         254,224         187,688         -         -         -         441,892         254,224           208,037         204,732         3,305         -         -         -         208,037         204,732           198,760         396,453         46,724         -         -         208,037         204,732           465,717         369,032         96,685         62,907         56,617         6,290         402,810         72,833           465,085         128,145         72,883         36,426         72,388         81,757         73,582         81,75         82,082         18,416	City of Aventura	\$ 670,312		•					·	·
139,136         76,854         62,282         3,229,950         2,2906,955         322,995         597,229         366,602         2           3,827,179         3,263,457         563,722         3,229,950         2,906,955         322,995         597,229         366,602         2           1,866,659         1,499,625         367,034         1,289,173         1,224,715         64,458         577,486         274,910         366,602         2           208,037         204,732         3,305          441,892         254,224         187,668         274,910         366,037         204,732         264,224         187,668         274,910         366,037         204,732         264,280         318,794         286,915         31,879         499,966         109,538         36,472         369,032         96,885         62,907         56,617         6,290         402,810         312,415         312,	COM M-0096 (4 Ave & 6 St) 2016	1,298,967	1,133,395	165,572	Ψ.	τ.	•			
3,827,179         3,263,457         563,722         3,229,950         2,906,955         322,995         64458         677,486         274,910         366,502           1,866,659         1,499,625         367,034         1,289,173         1,224,715         64,458         577,486         274,910         366,502           441,892         254,224         187,668         -         -         441,892         254,224         1           208,037         204,732         3,305         -         -         441,892         254,224         1           119,563         72,839         46,724         -         -         441,892         264,732         3           465,717         369,032         46,724         -         -         499,666         109,538         3           465,717         369,032         46,724         -         -         119,563         72,839         124,15           195,085         129,115         65,970         -         -         195,085         129,115         130,085         129,115         129,115         129,115         129,115         129,115         129,115         129,115         129,115         129,115         129,115         129,115         129,115         129,115	C-Miami Beach South Pointe	139,136	76,854	62,282		. <b>'</b>	,	139,136	76,854	62,282
1,886,659       1,499,625       367,034       1,289,173       1,224,715       644,58       577,486       274,910       36         441,892       254,224       187,668       -       -       441,892       254,224       18         208,037       204,732       3,305       -       -       441,892       254,224       18         818,760       396,453       422,307       318,794       286,915       31,879       499,966       109,538       36         465,717       396,032       96,885       62,907       56,617       6,290       402,810       312,415       6         195,085       129,115       65,970       56,617       56,617       318,41       35,426       129,108       129,115       6         195,085       129,115       65,970       76,875       318,841       35,426       36,612       -       135,115       6         163,839       76,853       86,986       81,757       73,882       81,757       82,082       32,714       7         163,839       76,816       175,109       57,763       135,962       136,116       136,116       136,116       144,06       52,655       13,977       26,616       13,927       26,413	Coral Gables 2013-07-10	3,827,179		563,722	3,229,950	2,906,955	322,995	597,229	356,502	240,727
441,892         254,224         187,668         -         -         441,892         254,224         18           208,037         204,732         3,305         -         -         -         208,037         204,732         18           818,760         396,453         422,307         318,794         286,915         31,879         499,966         109,538         36           465,717         369,032         46,724         -         -         -         119,563         72,839         46,724         -         -         119,563         72,839         36           465,717         369,032         96,685         62,907         56,617         6,290         402,810         312,415         6           195,085         129,115         65,970         -         -         195,085         129,115         6         59,065         -         -         195,085         129,115         6         50,005         -         -         195,085         129,115         6         50,705         115,415         6         10,513         129,115         6         65,970         -         -         195,085         129,115         6         11,510         6         11,510         6         11,51	Coral Gables 2016-02-15	1,866,659	1,499,625	367,034	1,289,173	1,224,715	64,458	577,486	274,910	302,576
208,037         204,732         3,305         -         -         208,037         204,732           818,760         396,453         422,307         318,794         286,915         31,879         499,666         109,538         36           119,563         72,839         46,724         -         -         -         119,563         72,839         12,415         36           465,717         369,032         96,685         62,907         -         -         119,563         72,839         129,115         6           195,085         129,115         65,970         -         -         195,085         129,115         6           390,879         318,841         72,038         354,267         318,841         35,426         36,612         -         33,71         7           163,839         76,853         86,986         81,757         73,582         81,75         82,082         32,71         7           13,597         538,488         175,109         577,635         57,763         135,962         18,616         118,616         11           496,722         413,588         83,134         444,067         399,661         44,406         52,655         13,927         5<	City of North Miami	441,892	254,224	187,668	1	1	,	441,892	254,224	187,668
818,760         396,453         422,307         318,794         286,915         31,879         499,966         109,538         36           119,563         72,839         46,724         -         -         -         119,563         72,839         4           465,717         369,032         96,685         62,907         -         -         195,085         129,115         65,970         -         -         195,085         129,115         65,970         -         -         195,085         129,115         65,970         -         -         195,085         129,115         62,915         -         -         195,085         129,115         62,915         129,115         62,915         129,115         62,915         129,115         62,915         129,115         62,915         129,115         62,915         129,115         62,915         129,115         62,915         129,115         62,915         129,115         62,915         129,115         62,915         129,115         62,915         129,115         62,915         129,115         62,915         129,115         62,915         129,115         129,115         129,115         129,115         129,115         129,115         129,115         129,115         129,115 <td< td=""><td>COM B-50699A Liberty City</td><td>208,037</td><td>204,732</td><td>3,305</td><td>ı</td><td>•</td><td>•</td><td>208,037</td><td>204,732</td><td>3,305</td></td<>	COM B-50699A Liberty City	208,037	204,732	3,305	ı	•	•	208,037	204,732	3,305
119,563         72,839         46,724         -         -         119,563         72,839           465,717         369,032         96,685         62,907         56,617         6,290         402,810         312,415           195,085         129,115         -         -         195,085         129,115         -           390,879         318,841         72,038         354,267         318,841         35,426         36,612         -           163,839         76,853         86,986         81,757         73,582         81,75         82,082         3,271           713,597         538,488         175,109         577,635         57,763         135,962         18,616         1           620,198         392,734         227,464         207,798         187,019         20,779         412,400         205,715         2           642,309         565,493         76,816         470,513         446,988         23,525         171,796         118,505           623,894         489,403         134,491         -         -         -         623,894         489,403         1	Florida Sol - Mears	818,760	396,453	422,307	318,794	286,915	31,879	499,966	109,538	390,428
465,717         369,032         96,685         62,907         56,617         6,290         402,810         312,415           195,085         129,115         65,970         -         -         195,085         129,115           390,879         318,841         72,038         354,267         318,841         35,426         36,612         -           163,839         76,853         81,757         73,582         8,175         82,082         3,271           713,597         538,488         175,109         577,635         519,872         57,763         135,962         18,616           620,198         392,734         227,464         207,798         187,019         20,779         412,400         205,715         2           496,722         413,588         83,134         444,067         399,661         44,406         52,655         113,927           642,309         565,493         76,816         470,513         46,988         23,525         171,796         118,505           73,894         489,403         134,491         -         -         623,894         489,403         1	Florida Sol Other Projects	119,563	72,839	46,724	,	,	i	119,563	72,839	46,724
erica       195,085       129,115       65,970       -       -       -       195,085       129,115         390,879       318,841       72,038       354,267       318,841       35,426       36,612       -         163,839       76,853       86,986       81,757       73,582       8,175       82,082       3,271         713,597       538,488       175,109       577,635       57,763       135,962       18,616       1         620,198       392,734       227,464       207,798       187,019       20,779       412,400       205,715       2         496,722       413,588       83,134       444,067       399,661       44,406       52,655       13,927         642,309       565,493       76,816       470,513       446,988       23,525       171,796       118,505         623,894       489,403       134,491       -       -       -       623,894       489,403       1	H & J Asphalt - Marine Stadium	465,717	369,032	96,685	62,907	56,617	6,290	402,810	312,415	90,395
390,879       318,841       72,038       354,267       318,841       35,426       36,612       -         163,839       76,853       86,986       81,757       73,582       8,175       82,082       3,271         713,597       538,488       175,109       577,635       519,872       57,763       135,962       18,616       1         620,198       392,734       227,464       207,798       187,019       20,779       412,400       205,715       2         496,722       413,588       83,134       444,067       399,661       44,406       52,655       13,927         642,309       565,493       76,816       470,513       446,988       23,525       171,796       118,505         623,894       489,403       134,491       -       -       623,894       489,403       1	Mastec North America	195,085	129,115	65,970	ř	ı	j	195,085	129,115	65,970
163,839     76,853     86,986     81,757     73,582     8,175     82,082     3,271       713,597     538,488     175,109     577,635     519,872     57,763     135,962     18,616     1       620,198     392,734     227,464     207,798     187,019     20,779     412,400     205,715     2       496,722     413,588     83,134     444,067     399,661     44,406     52,655     13,927       642,309     565,493     76,816     470,513     446,988     23,525     171,796     118,505       623,894     489,403     134,491     -     -     623,894     489,403     1	MDC 20140154	390,879	318,841	72,038	354,267	318,841	35,426	36,612	,	36,612
713,597     538,488     175,109     577,635     519,872     57,763     135,962     18,616       620,198     392,734     227,464     207,798     187,019     20,779     412,400     205,715     2       496,722     413,588     83,134     444,067     399,661     44,406     52,655     13,927       642,309     565,493     76,816     470,513     446,988     23,525     171,796     118,505       623,894     489,403     134,491     -     -     623,894     489,403     1	MDC # 20140156	163,839	76,853	86,986	81,757	73,582	8,175	82,082	3,271	78,811
620,198       392,734       227,464       207,798       187,019       20,779       412,400       205,715         496,722       413,588       83,134       444,067       399,661       44,406       52,655       13,927         642,309       565,493       76,816       470,513       446,988       23,525       171,796       118,505         623,894       489,403       134,481       -       623,894       489,403	MDC # 20140206	713,597	538,488	175,109	577,635	519,872	57,763	135,962	18,616	117,346
746     496,722     413,588     83,134     444,067     399,661     44,406     52,655     13,927       1     642,309     565,493     76,816     470,513     446,988     23,525     171,796     118,505       623,894     489,403     134,491     -     623,894     489,403     1	MDC # 20140207	620,198	392,734	227,464	207,798	187,019	20,779	412,400	205,715	206,685
642,309 565,493 76,816 470,513 446,988 23,525 171,796 118,505 13,894 489,403 134,491 623,894 489,403 1	MDC # 20150046	496,722	413,588	83,134	444,067	399,661	44,406	52,655	13,927	38,728
623,894 489,403 623,894 489,403	Port of Miami	642,309	565,493	76,816	470,513	446,988	23,525	171,796	118,505	53,291
	Minor projects	623,894	489,403	134,491	1	\$	•	623,894	489,403	134,491

# Metro Express, Inc. SCHEDULE III - ANALYSIS OF CONTRACTS IN PROGRESS

For the six months ended June 30, 2017 (See independent accountants' review report)

une 30, 2017	Gross Percent Profit Complete	3,957 56.7%	468 41.6%	175 87.4%	(46,336) 98.2%	20,525 65.7%	29,252 78.7%	100,103 96.8%	78,728 78.4%	86,142 50.9%	22,087 88.4%	6,982 17.0%	3,397 74.2	20,580 93.1	17,807 25.0	110,893 15.82	8,205 83.5%	139,258 70.0%	12,720 36.3 <mark>%</mark>	ge . 65,41	16 of 17)
For the six months ended June 30, 2017	Cost of Revenues	\$ 35,609	4,211	1,575	29,495	184,732	263,273	900,925	708,561	775,282	198,789	62,843	30,571	185,223	160,270	998,044	155,910	1,253,316	114,483	130,864	\$ 6,193,976 \$
בסו ווב	Revenues	\$ 39,566	4,679	1,750	(16,841)	205,257	292,525	1,001,028	787,289	861,424	220,876	69,825	33,968	205,803	178,077	1,108,937	164,115	1,392,574	127,203	145,403	\$ 6,823,458
30, 2017	Billings in Excess of Cost and Estimated Earnings	\$ 142,346	193,116	16,613	11,711	1,638,632	69,815	•	91,768	553,129	t	89,229	•	•	10,979	•	394,337	205,374	76,371	ī	\$3,493,420
At Jurie 30, 2017	Cost and Estimated Earnings in Excess of Billings	· •	•	•	•	•	1	58,777	i	1	31,265	•	28,659	146,327	Ī	757,289	i	•	•	52,708	\$ 1,075,025
	Estimated Cost to Complete	\$ 137,298	181,468	18,321	19,246	2,162,188	71,346	29,806	194,889	746,740	26,211	307,528	51,152	13,719	481,189	5,303,830	218,083	903,004	200,517	140,205	\$11,206,740
11E 30, 2011	Billed To Date	\$ 341,790	336,780	158,261	1,128,006	6,236,200	362,340	942,251	879,057	1,414,553	189,611	159,054	134,505	59,476	189,056	351,648	1,553,276	2,545,086	203,574	92,695	\$17,277,219
inception through June 30, 2017	Gross Profit	\$ 19,944	14,366	14,164	66,977	459,756	29,252	100,103	78,728	86,142	22,087	6,982	16,316	20,580	17,807	110,893	57,946	233,971	12,720	14,539	\$1,383,273
rrom incep	Cost of Revenues	\$ 179,500	129,298	127,484	1,049,318	4,137,812	263,273	900,925	708,561	775,282	198,789	62,843	146,848	185,223	160,270	998,044	1,100,993	2,105,741	114,483	130,864	\$13,475,551
	Revenues Earned	\$ 199,444	143,664	141,648	1,116,295	4,597,568	292,525	1,001,028	787,289	861,424	220,876	69,825	163,164	205,803	178,077	1,108,937	1,158,939	2,339,712	127,203	145,403	\$14,858,824
I otal Contract	Estimated Gross Profit	\$ 35,200	34,530	16,201	68,206	700,000	37,180	103,415	100,383	169,114	25,000	41,152	22,000	22,105	71,273	700,208	69,425	334,305	35,000	30,119	\$27,297,105 \$2,614,815
lotai C	Amount	\$ 351,998	345,296	162,005	1,136,770	7,000,000	371,799	1,034,146	1,003,833	1,691,135	1 250,000	411,523	220,000	221,047	712,732	7,002,082	1,388,501	3,343,050	350,000	301,188	\$27,297,105
	Construction Project	COM B-40339	COM B-40340	COM B-40342	COM B-40347/B-3008A Grove Park	COM B-40668 Flex Parks	COM B-78509B.00	COM M-0096 (4 Ave & 6 St) 2017	Coral Gables 2017-01-31	C Miami-Beach Espanola Way	C Miami-Beach Green Space Managem	C Miami-Beach Public Works	Dania Beach P.O. 2016	City of Homestead	MDC 20150201-R	MDC S-868R 2 Year S & Sewer	Mia-Gardens Sidewalk Repairs (2015)	Town of Medley NW S River Drive	Town of Miami Lakes PO General	Minor projects	

\$ 1,026,524

#### Metro Express, Inc.

#### Schedule IV – Statement of General and Administrative Expenses

For the six months ended June 30, 2017 (See independent accountants' review report)

Auto expense	\$ 11,668
Bank charges	2,444
Depreciation and amortization	3,409
Insurance	58,638
Licenses and taxes	18,220
Miscellaneous	25,331
Office expenses and supplies	66,528
Payroll	455,959
Professional fees	76,560
Rent	23,769
Repairs and maintenance	178,602
State, local and other taxes	53,842
Telephone	9,317
Travel and entertainment	23,719
Utilities	 18,518





#### CERTIFICATE OF LIABILITY INSURANCE

DATE (MM/DD/YYYY) 9/15/2017

THIS CERTIFICATE IS ISSUED AS A MATTER OF INFORMATION ONLY AND CONFERS NO RIGHTS UPON THE CERTIFICATE HOLDER. THIS CERTIFICATE DOES NOT AFFIRMATIVELY OR NEGATIVELY AMEND, EXTEND OR ALTER THE COVERAGE AFFORDED BY THE POLICIES BELOW. THIS CERTIFICATE OF INSURANCE DOES NOT CONSTITUTE A CONTRACT BETWEEN THE ISSUING INSURER(S), AUTHORIZED REPRESENTATIVE OR PRODUCER, AND THE CERTIFICATE HOLDER.

IMPORTANT: If the certificate holder is an ADDITIONAL INSURED, the policy(ies) must be endorsed. If SUBROGATION IS WAIVED, subject to the terms and conditions of the policy, certain policies may require an endorsement. A statement on this certificate does not confer rights to the certificate holder in lieu of such endorsement(s).

COVEDACES		CEDTICICATE NUMBE	ED:CT.1791543505 DEVISION NUMBER:						
Medley	FL	33178	33178 INSURER F :						
Suite 100			INSURER E :						
9442 NW 109th Stre	eet		INSURER D :						
Metro Express , Inc.			INSURERC:Bridgefield Casualty Ins Co	10701					
INSURED			INSURER B North River Ins Co	21105					
Miami	FL	33133	INSURER A American Zurich Insurance Co	16535					
			INSURER(S) AFFORDING COVERAGE	NAIC #					
3350 S Dixie Hwy			E-MAIL ADDRESS:						
Risk Strategies Co	ompany		PHONE (A/C, No, Ext): (305) 446-2271 FAX (A/C, No):						
PRODUCER			CONTACT NAME:						

THIS IS TO CERTIFY THAT THE POLICIES OF INSURANCE LISTED BELOW HAVE BEEN ISSUED TO THE INSURED NAMED ABOVE FOR THE POLICY PERIOD

INDICATED. NOTWITHSTANDING ANY REQUIREMENT, TERM OR CONDITION OF ANY CONTRACT OR OTHER DOCUMENT WITH RESPECT TO WHICH THIS CERTIFICATE MAY BE ISSUED OR MAY PERTAIN, THE INSURANCE AFFORDED BY THE POLICIES DESCRIBED HEREIN IS SUBJECT TO ALL THE TERMS, EXCLUSIONS AND CONDITIONS OF SUCH POLICIES. LIMITS SHOWN MAY HAVE BEEN REDUCED BY PAID CLAIMS.

TR		TYPE OF INSURANCE	ADDL S		POLICY NUMBER	POLICY EFF (MM/DD/YYYY)	(MM/DD/YYYY)	LIMIT	S	
	X	COMMERCIAL GENERAL LIABILITY						EACH OCCURRENCE DAMAGE TO RENTED	5	1,000,000
A							PREMISES (Ea occurrence)	\$	300,000	
	x	XCU Included		GL001	8418502	9/12/2017	9/22/2018	MED EXP (Any one person)	5	10,000
							PERSONAL & ADV INJURY	5	1,000,000	
	GEN'L AGGREGATE LIMIT APPLIES PER: POLICY X PRO- JECT LOC							GENERAL AGGREGATE	5	2,000,000
								PRODUCTS - COMP/OP AGG	S	2,000,000
		OTHER:							5	
	AUTOMOBILE LIABILITY							COMBINED SINGLE LIMIT (Ea accident)	5	1,000,000
3	x	ANY AUTO						BODILY INJURY (Per person)	\$	
A	ALL OWNED SCHEDULED AUTOS		BAP01	BAP018418402	9/12/2017	9/22/2018	BODILY INJURY (Per accident)	\$		
-	х	v NON-OWNED		10000	BAPOIDGIO	3307630		PROPERTY DAMAGE (Per accident)	5	
1	X HIRED AUTOS X AUTOS						(rei accident)	5		
	х	UMBRELLA LIAB X OCCUR						EACH OCCURRENCE	s	3,000,000
В		EXCESS LIAB CLAIMS-MAD	E	5811073434	9/12/2017	9/22/2018	AGGREGATE	s	6,000,000	
-		DED X RETENTIONS		1000		1000			5	
WORKERS COMPENSATION								X PER OTH-		
AND EMPLOYERS' LIABILITY ANY PROPRIETOR/PARTNER/EXECUTIVE  Y/N		N/A						1,000,000		
		ICER/MEMBER EXCLUDED?	N/A	830-38388 9/2		9/22/2017	9/22/2018	E.L. DISEASE - EA EMPLOYEE	\$	1,000,000
If yes, describe under DESCRIPTION OF OPERATIONS below			1000	11127			E.L. DISEASE - POLICY LIMIT	\$	1,000,000	

DESCRIPTION OF OPERATIONS / LOCATIONS / VEHICLES (ACORD 101, Additional Remarks Schedule, may be attached if more space is required)

CERTIFICATE HOLDER	CANCELLATION
Town of Cutler Bay 10720 Caribbean Blvd	SHOULD ANY OF THE ABOVE DESCRIBED POLICIES BE CANCELLED BEFORE THE EXPIRATION DATE THEREOF, NOTICE WILL BE DELIVERED IN ACCORDANCE WITH THE POLICY PROVISIONS.
Cutler Bay, FL 33189	AUTHORIZED REPRESENTATIVE
	M Christian/GENFLO W/S Chicken
	© 1999 2014 A CORD CORDORATION All rights reconsed